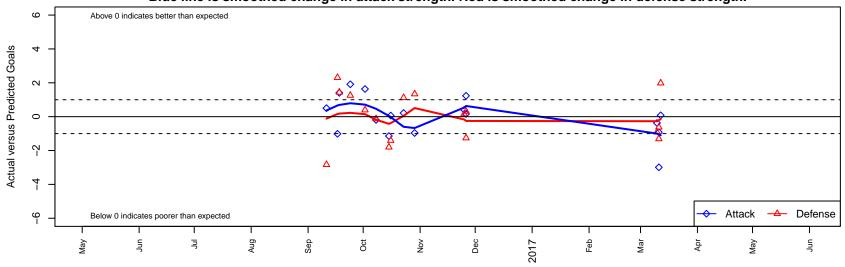
West Coast FC B98

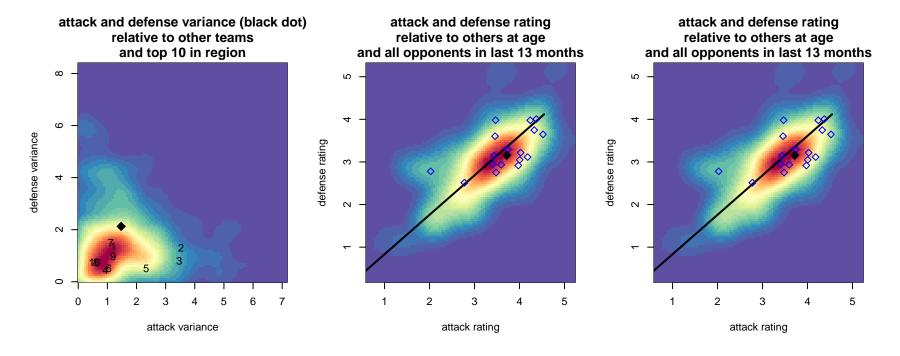
Mission Viejo, CAS B98 total strength=1791 attack=41.11 defense=23.48 fall league = SCDL FI1 U19 notes= Gould 2016 alt names used: WEST COAST FC GOULD (CAS) West Coast FC B98 Gould WEST COAST FC GOULD (CAS) Venues played: 2016 SCDL FI1 U19 2016 Carlsbad Nov Nights College Showcase E 2016 NV Players Showcase U-19 Tropicana U

West Coast FC B98

Dots are actual minus expected GF (blue circles) and GA (red triangles).

Blue line is smoothed change in attack strength. Red is smoothed change in defense strength.





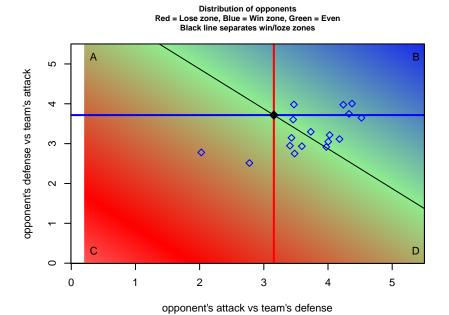


average number of goals per game relative to expected

□ defense □ defense Sep 2016 2016 SCDL FI1 U19 attack attack Oct 2016 2016 NV Players Showcase U-19 Tropicana U19 Nov 2016 2016 Carlsbad Nov Nights College Showcase Elite 19 Mar 2017 U19 0 0 0 7 7

Performance relative to 13 month average

average number of goals per game relative to expected



olot. A=Neither has attack advantage, B=Opponent has both attack and defense advantage, C=Opponent has both attack and defense disadvantage, D=Both have

| date | home | | away | | venue | pred.home | pred.away |
|------------|--------------------------------|---|-------------------------------|---|--|-----------|-----------|
| 2017–03–12 | West Coast FC B98 | 1 | Midwest United Royal B98 | 1 | 2016 NV Players Showcase U-19 Tropicana | 0.92 | 2.98 |
| 2017–03–11 | Clovis Crossfire White B98 | 2 | West Coast FC B98 | 1 | 2016 NV Players Showcase U-19 Tropicana | 0.69 | 3.99 |
| 2017–03–11 | West Coast FC B98 | 0 | FC Boulder Elite B98 | 2 | 2016 NV Players Showcase U-19 Tropicana | 0.92 | 1.38 |
| 2017–03–10 | Scottsdale Blackhawks B98 | 2 | West Coast FC B98 | 1 | 2016 NV Players Showcase U-19 Tropicana | 1.08 | 1.37 |
| 2016–11–26 | San Juan SC Lightning Blue B98 | 3 | West Coast FC B98 | 3 | 2016 Carlsbad Nov Nights College Showcas | 1.74 | 1.77 |
| 2016–11–26 | Wyoming YS B98 | 0 | West Coast FC B98 | 3 | 2016 Carlsbad Nov Nights College Showcas | 0.31 | 2.84 |
| 2016–11–25 | West Coast FC B98 | 3 | WPFC White B98 | 1 | 2016 Carlsbad Nov Nights College Showcas | 2.60 | 1.16 |
| 2016–10–29 | West Coast FC B98 | 0 | RSF Attack Academy I B98 | 2 | 2016 SCDL FI1 U19 | 0.97 | 3.34 |
| 2016–10–23 | West Coast FC B98 | 3 | Temecula Valley Hawks B98 | 0 | 2016 SCDL FI1 U19 | 2.78 | 1.12 |
| 2016–10–16 | Real So Cal White B98 | 4 | West Coast FC B98 | 2 | 2016 SCDL FI1 U19 | 2.59 | 1.93 |
| 2016–10–15 | CDA Slammers HB B98 | 5 | West Coast FC B98 | 0 | 2016 SCDL FI1 U19 | 3.20 | 1.15 |
| 2016–10–08 | West Coast FC B98 | 1 | Pateadores Riverside B98 | 4 | 2016 SCDL FI1 U19 | 1.19 | 3.87 |
| 2016–10–02 | West Coast FC B98 | 4 | United FC Gold B98 | 2 | 2016 SCDL FI1 U19 | 2.37 | 2.39 |
| 2016-09-24 | Legends FC B98 | 0 | West Coast FC B98 | 4 | 2016 SCDL FI1 U19 | 1.25 | 2.09 |
| 2016-09-18 | West Coast FC B98 | 4 | San Diego SC Academy Navy B98 | 0 | 2016 SCDL FI1 U19 | 2.59 | 1.44 |
| 2016-09-17 | FC Premier White B98 | 0 | West Coast FC B98 | 1 | 2016 SCDL FI1 U19 | 2.31 | 2.01 |
| 2016-09-11 | CA Rush B98 | 5 | West Coast FC B98 | 3 | 2016 SCDL FI1 U19 | 2.17 | 2.50 |